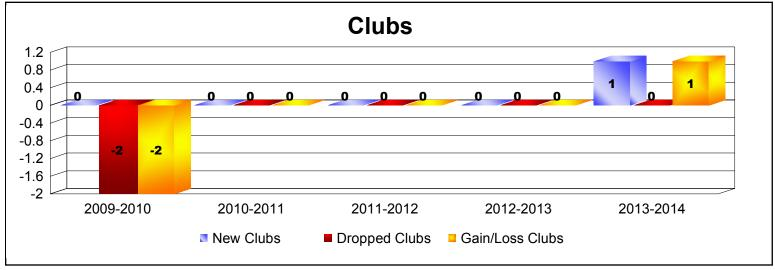
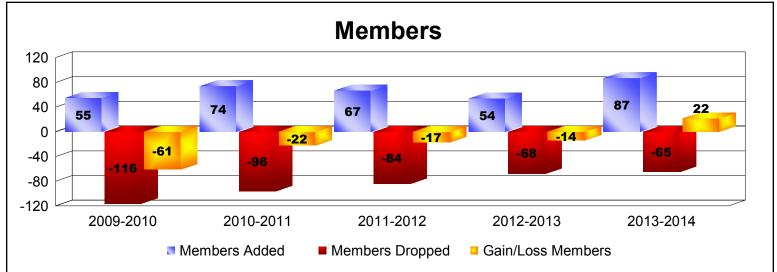
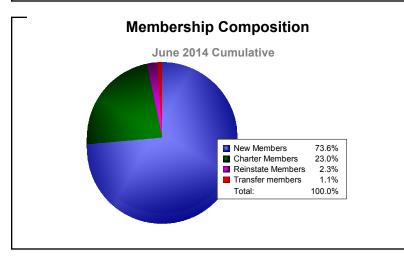
District 43 T

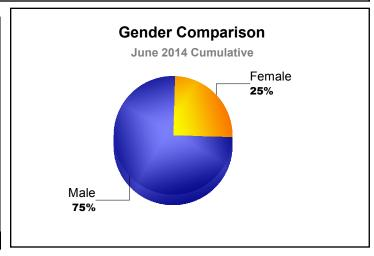
As of June 2014 Cumulative

Year	New Clubs	Dropped Clubs	Gain/ Loss Clubs	New Members	Charter Members	Reinstate Members	Transfer Members	Total Member Added	Total Members Dropped	Gain/ Loss Members
2009-2010	0	-2	-2	49	0	6	0	55	-116	-61
2010-2011	0	0	0	70	0	2	2	74	-96	-22
2011-2012	0	0	0	64	0	2	1	67	-84	-17
2012-2013	0	0	0	53	0	1	0	54	-68	-14
2013-2014	1	0	1	64	20	2	1	87	-65	22
Average	0	0	0	60	4	3	1	67	-86	-18









MBR0065 Page 1 of 1 9/2/2014 12:32:29PM